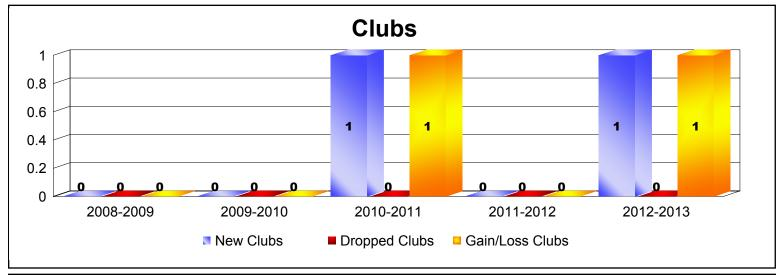
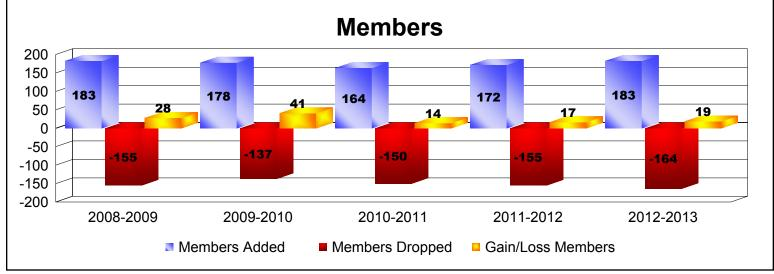
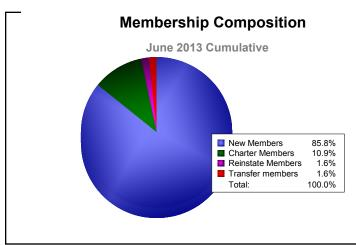
District A 15

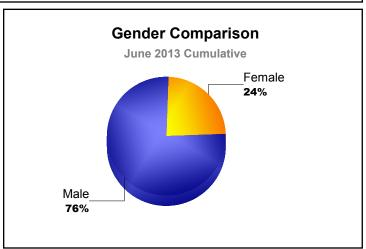
As of June 2013 Cumulative

Year	New Clubs	Dropped Clubs	Gain/ Loss Clubs	New Members	Charter Members	Reinstate Members	Transfer Members	Total Member Added	Total Members Dropped	Gain/ Loss Members
2008-2009	0	0	0	170	0	4	9	183	-155	28
2009-2010	0	0	0	159	0	5	14	178	-137	41
2010-2011	1	0	1	123	26	3	12	164	-150	14
2011-2012	0	0	0	154	0	4	14	172	-155	17
2012-2013	1	0	1	157	20	3	3	183	-164	19
Average	0	0	0	153	9	4	10	176	-152	24









MBR0065 Page 1 of 1 9/12/2013 11:21:28AM